## **Chapter 10: Iterative Improvement**

Algorithm design technique for solving optimization problems

- **Start with a feasible solution**
- **Repeat the following step until no improvement can be found:** 
  - change the current feasible solution to a feasible solution with a better value of the objective function
- Return the last feasible solution as optimal

Note: Typically, a change in a current solution is "small" (*local* <u>search</u>)

Major difficulty: Local optimum vs. global optimum

## **Important Examples**

simplex method

- **•** Ford-Fulkerson algorithm for maximum flow problem
- maximum matching of graph vertices
- Gale-Shapley algorithm for the stable marriage problem

local search heuristics

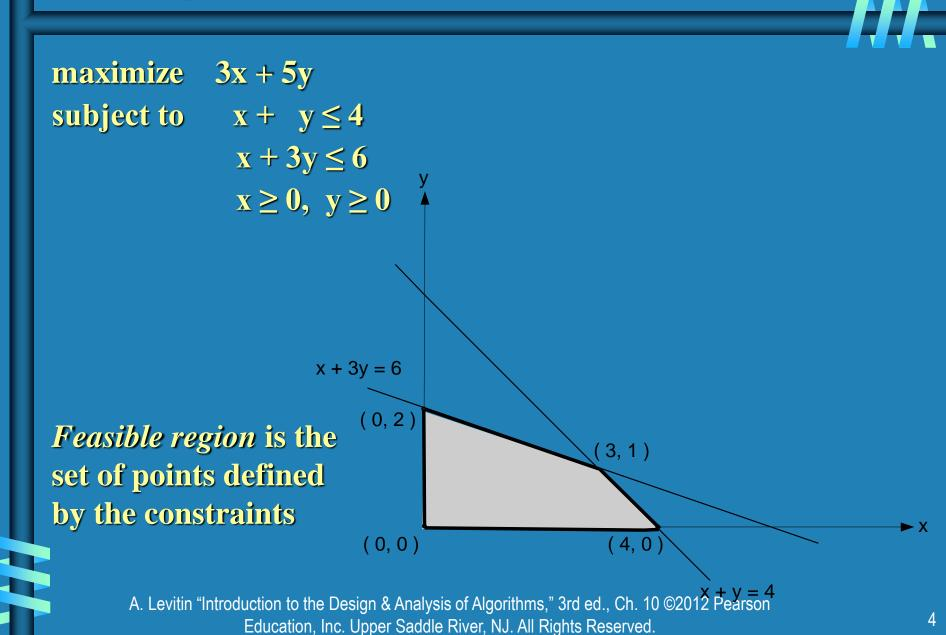
## **10.1 Linear Programming**

*Linear programming* (LP) problem is to optimize a linear function of several variables subject to linear constraints:

maximize (or minimize)  $c_1 x_1 + \ldots + c_n x_n$ subject to  $a_{i1}x_1 + \ldots + a_{in}x_n \le (\text{or} \ge \text{or} =) b_i, i = 1, \ldots, m$  $x_1 \ge 0, \ldots, x_n \ge 0$ 

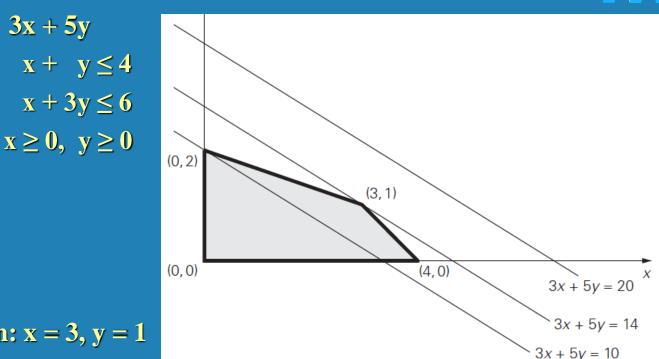
The function  $z = c_1 x_1 + ... + c_n x_n$  is called the *objective function*; constraints  $x_1 \ge 0, ..., x_n \ge 0$  are called *nonnegativity constraints* 

## Example



## **Geometric solution**

maximize subject to



**Optimal solution:** x = 3, y = 1

**Extreme Point Theorem** Any LP problem with a nonempty bounded feasible region has an optimal solution; moreover, an optimal solution can always be found at an *extreme point* of the problem's feasible region.

# **3** possible outcomes in solving an LP problem has a finite optimal solution, which may no be unique *unbounded*: the objective function of maximization (minimization) LP problem is unbounded from above (below) on its feasible region *infeasible*: there are no points satisfying all the constraints, i.e. the constraints are contradictory

## **The Simplex Method**

The classic method for solving LP problems; one of the most important algorithms ever invented

- Invented by George Dantzig in 1947
- Based on the iterative improvement idea:
   Generates a sequence of adjacent points of the problem's feasible region with improving values of the objective function until no further improvement is possible

## **Standard form of LP problem**

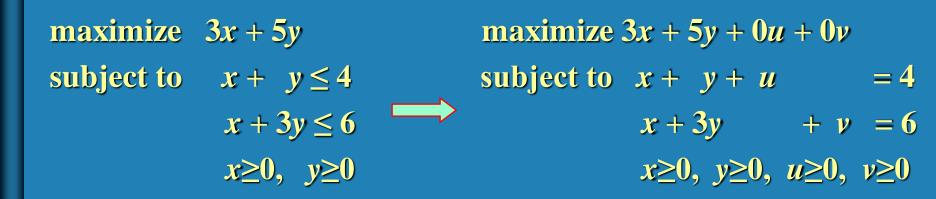
- must be a maximization problem
- all constraints (except the nonnegativity constraints) must be in the form of linear equations with nonnegative right-hand sides.
- all the variables must be required to be nonnegative

Thus, the general linear programming problem in standard form with *m* constraints and *n* unknowns  $(n \ge m)$  is

maximize  $c_1 x_1 + ... + c_n x_n$ subject to  $a_{i1}x_1 + ... + a_{in}x_n = b_i$ , i = 1,...,m,  $x_1 \ge 0, ..., x_n \ge 0$ 

### **Every LP problem can be represented in such form**





Variables *u* and *v*, transforming inequality constraints into equality constrains, are called *slack variables* 

A *basic solution* to a system of *m* linear equations in *n* unknowns  $(n \ge m)$  is obtained by setting n - m variables to 0 and solving the resulting system to get the values of the other *m* variables. The variables set to 0 are called *nonbasic*; the variables obtained by solving the system are called *basic*.

A basic solution is called *feasible* if all its (basic) variables are nonnegative.

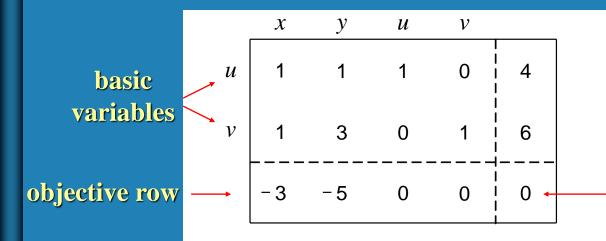
Example x + y + u = 4x + 3y + v = 6

### (0, 0, 4, 6) is basic feasible solution (x, y are nonbasic; u, v are basic)

There is a 1-1 correspondence between extreme points of LP's feasible region and its basic feasible solutions.

## **Simplex Tableau**

maximize z = 3x + 5y + 0u + 0vsubject to x + y + u = 4x + 3y + v = 6 $x \ge 0, y \ge 0, u \ge 0, v \ge 0$ 



basic feasible solution (0, 0, 4, 6)

value of *z* at (0, 0, 4, 6)

## **Outline of the Simplex Method**

Step 0 [Initialization] Present a given LP problem in standard form and set up initial tableau.

Step 1 [Optimality test] If all entries in the objective row are nonnegative — stop: the tableau represents an optimal solution.

Step 2 [Find entering variable] Select (the most) negative entry in the objective row. Mark its column to indicate the entering variable and the pivot column.

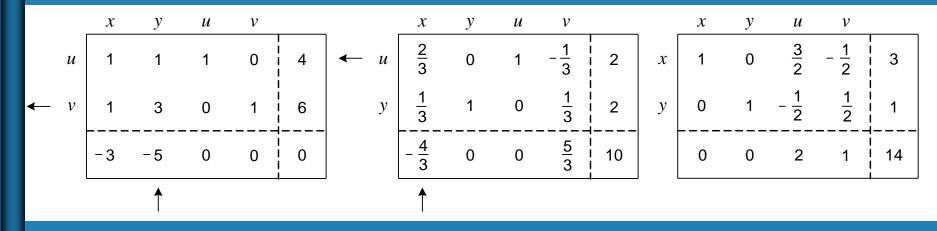
Step 3 [Find departing variable] For each positive entry in the pivot column, calculate the  $\theta$ -ratio by dividing that row's entry in the rightmost column by its entry in the pivot column. (If there are no positive entries in the pivot column — stop: the problem is unbounded.) Find the row with the smallest  $\theta$ -ratio, mark this row to indicate the departing variable and the pivot row.

Step 4 [Form the next tableau] Divide all the entries in the pivot row by its entry in the pivot column. Subtract from each of the other rows, including the objective row, the new pivot row multiplied by the entry in the pivot column of the row in question. Replace the label of the pivot row by the variable's name of the pivot column and go back to Step 1.

## **Example of Simplex Method Application**

maximize 
$$z = 3x + 5y + 0u + 0v$$
  
subject to  $x + y + u = 4$   
 $x + 3y + v = 6$   
 $x \ge 0, y \ge 0, u \ge 0, v \ge 0$ 

$$row_{pivot} = row_{pivot} / c_{pivot, pivot}$$
$$row_{other} = row_{other} - c_{other, pivot} * row_{pivot}$$



basic feasible sol. (0, 0, 4, 6)

z = 0

basic feasible sol. (0, 2, 2, 0)

z = 10

basic feasible SOl. (3, 1, 0, 0)

z = 14

## **Notes on the Simplex Method**

**•** Finding an initial basic feasible solution may pose a problem

- Theoretical possibility of cycling
- Typical number of iterations is between *m* and 3*m*, where *m* is the number of equality constraints in the standard form
- Worse-case efficiency is exponential

More recent *interior-point algorithms* such as *Karmarkar's algorithm* (1984) have polynomial worst-case efficiency and have performed competitively with the simplex method in empirical tests

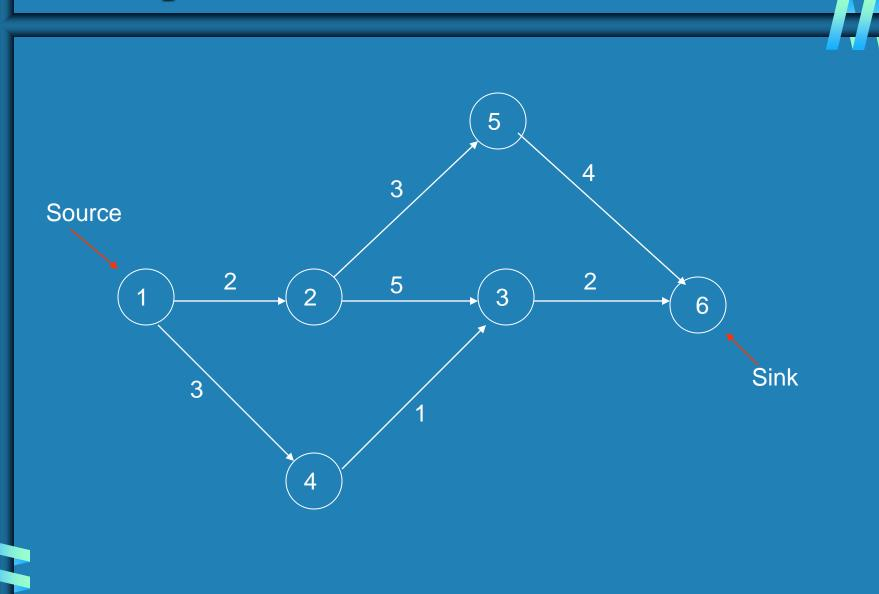
## **10.2 Maximum Flow Problem**

**Problem of maximizing the flow of a material through a transportation network (e.g., pipeline system, communications or transportation networks)** 

Formally represented by a connected weighted digraph with *n* vertices numbered from 1 to *n* with the following properties:

- contains exactly one vertex with no entering edges, called the *source* (numbered 1)
- contains exactly one vertex with no leaving edges, called the *sink* (numbered *n*)
- has positive integer weight u<sub>ij</sub> on each directed edge (*i.j*), called the *edge capacity*, indicating the upper bound on the amount of the material that can be sent from *i* to *j* through this edge

## **Example of Flow Network**



## **Definition of a Flow**

A *flow* is an assignment of real numbers  $x_{ij}$  to edges (*i,j*) of a given network that satisfy the following:

I flow-conservation requirements The total amount of material entering an intermediate vertex must be equal to the total amount of the material leaving the vertex

> $\sum x_{ji} = \sum x_{ij} \text{ for } i = 2,3,..., n-1$ j: (j,i)  $\in E$  j: (i,j)  $\in E$

capacity constraints

 $0 \le x_{ij} \le u_{ij}$  for every edge  $(i,j) \in E$ 

## **Flow value and Maximum Flow Problem**

Since no material can be lost or added to by going through intermediate vertices of the network, the total amount of the material leaving the source must end up at the sink:

 $\sum_{j: (1,j) \in E} x_{1j} = \sum_{j: (j,n) \in E} x_{jn}$ 

The *value* of the flow is defined as the total outflow from the source (= the total inflow into the sink).

The *maximum flow problem* is to find a flow of the largest value (maximum flow) for a given network.

## **Maximum-Flow Problem as LP problem**

Maximize 
$$\nu = \sum x_{1j}$$
  
 $j: (1,j) \in E$ 

subject to

 $\overline{\sum x_{ji}} - \overline{\sum x_{ij}} = 0 \quad \text{for } i = 2, 3, \dots, n-1$  $j: (j,i) \in E \quad j: (i,j) \in E$ 

 $0 \le x_{ij} \le u_{ij}$  for every edge  $(i,j) \in E$ 

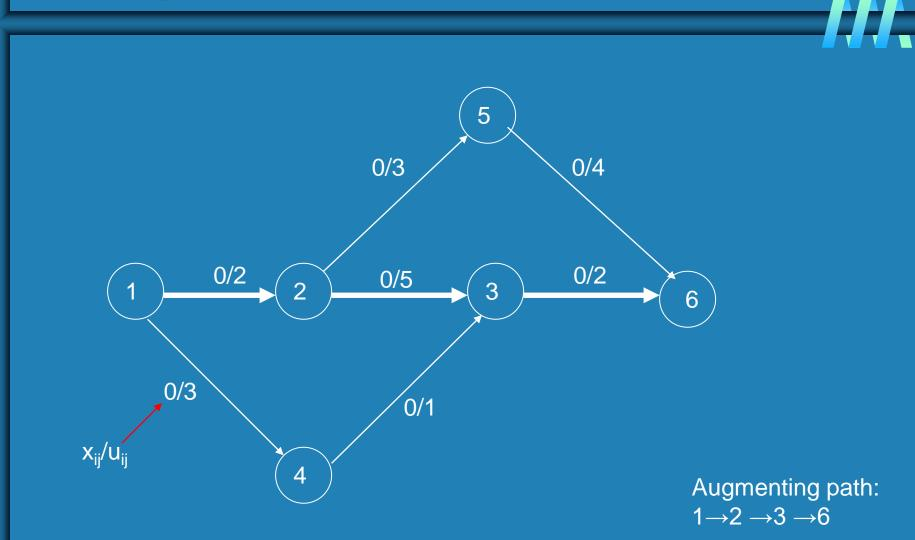
# Augmenting Path (Ford-Fulkerson) Method

**Start with the zero flow**  $(x_{ij} = 0$  for every edge)

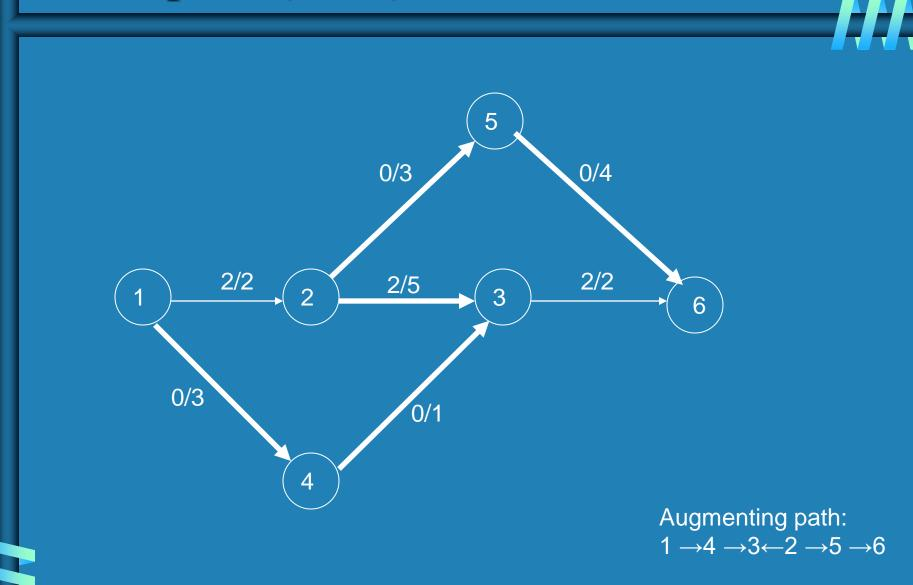
- On each iteration, try to find a *flow-augmenting path* from source to sink, which a path along which some additional flow can be sent
- If a flow-augmenting path is found, adjust the flow along the edges of this path to get a flow of increased value and try again

If no flow-augmenting path is found, the current flow is maximum

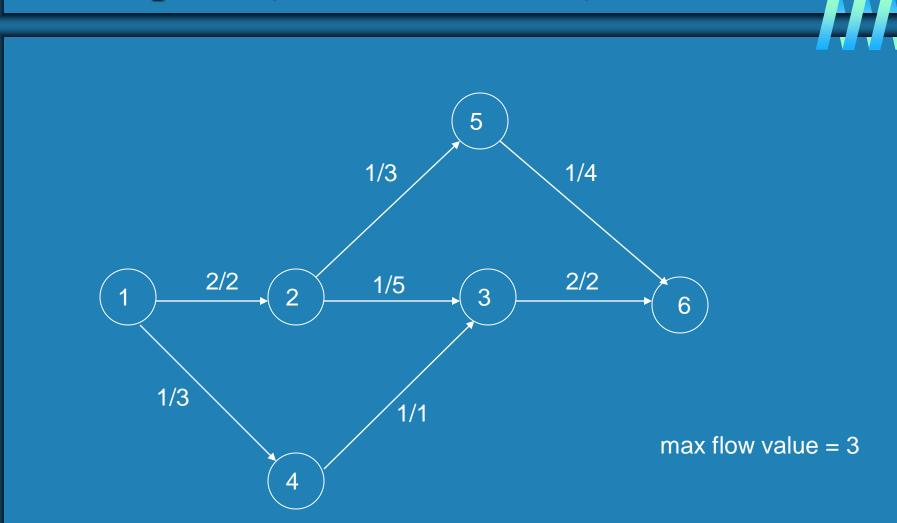




## Example 1 (cont.)



## **Example 1 (maximum flow)**



A. Levitin "Introduction to the Design & Analysis of Algorithms," 3rd ed., Ch. 10 ©2012 Pearson Education, Inc. Upper Saddle River, NJ. All Rights Reserved.

## Finding a flow-augmenting path

To find a flow-augmenting path for a flow x, consider paths from source to sink in the underlying <u>undirected</u> graph in which any two consecutive vertices *i*,*j* are either:

- connected by a directed edge (*i* to *j*) with some positive unused capacity  $r_{ij} = u_{ij} x_{ij}$ 
  - known as *forward edge* ( $\rightarrow$ )

OR

- connected by a directed edge (*j* to *i*) with positive flow  $x_{ii}$ 
  - known as *backward edge* (  $\leftarrow$  )

If a flow-augmenting path is found, the current flow can be increased by r units by increasing  $x_{ij}$  by r on each forward edge and decreasing  $x_{ji}$  by r on each backward edge, where

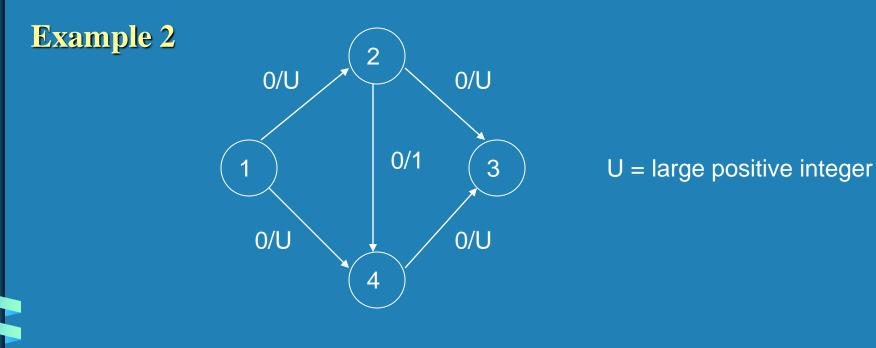
 $r = \min \{r_{ii} \text{ on all forward edges}, x_{ii} \text{ on all backward edges}\}$ 

## Finding a flow-augmenting path (cont.)

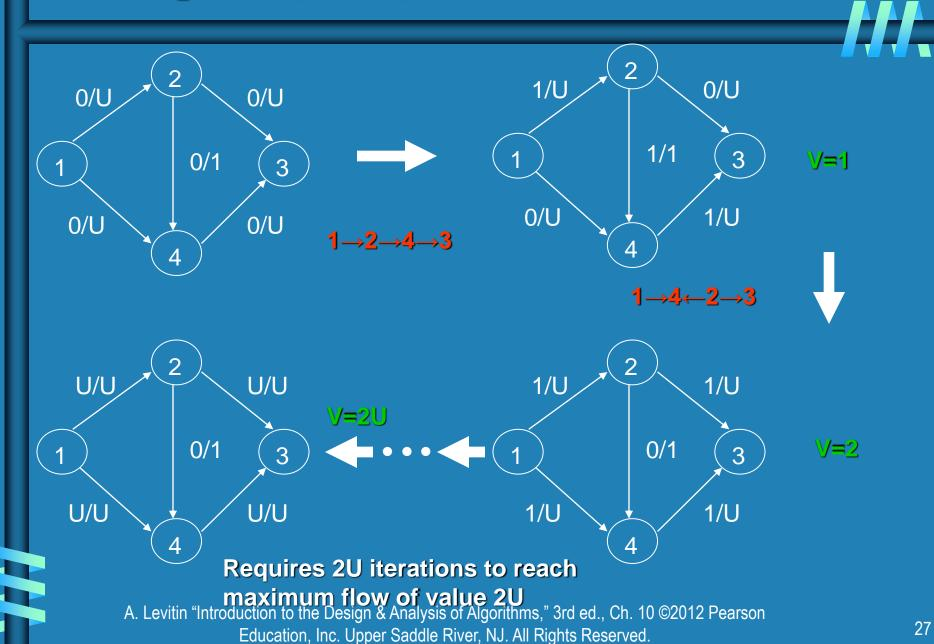
- Assuming the edge capacities are integers, r is a positive integer
- On each iteration, the flow value increases by at least 1
- Maximum value is bounded by the sum of the capacities of the edges leaving the source; hence the augmenting-path method has to stop after a finite number of iterations
- The final flow is always maximum, its value doesn't depend on a sequence of augmenting paths used

## **Performance degeneration of the method**

- The augmenting-path method doesn't prescribe a specific way for generating flow-augmenting paths
- Selecting a bad sequence of augmenting paths could impact the method's efficiency



## Example 2 (cont.)



## **Shortest-Augmenting-Path Algorithm**

Generate augmenting path with the least number of edges by BFS as follows.

Starting at the source, perform BFS traversal by marking new (unlabeled) vertices with two labels:

- first label indicates the amount of additional flow that can be brought from the source to the vertex being labeled
- second label indicates the vertex from which the vertex being labeled was reached, with "+" or "-" added to the second label to indicate whether the vertex was reached via a forward or backward edge

## Vertex labeling

**\square** The source is always labeled with  $\infty$ ,-

- All other vertices are labeled as follows:
  - If unlabeled vertex *j* is connected to the front vertex *i* of the traversal queue by a directed edge from *i* to *j* with positive unused capacity r<sub>ij</sub> = u<sub>ij</sub> -x<sub>ij</sub> (forward edge), vertex *j* is labeled with l<sub>p</sub>*i*<sup>+</sup>, where l<sub>j</sub> = min{l<sub>p</sub> r<sub>ij</sub>}
  - If unlabeled vertex *j* is connected to the front vertex *i* of the traversal queue by a directed edge from *j* to *i* with positive flow x<sub>ji</sub> (backward edge), vertex *j* is labeled l<sub>p</sub>*i*, where l<sub>j</sub> = min{l<sub>p</sub> x<sub>ji</sub>}

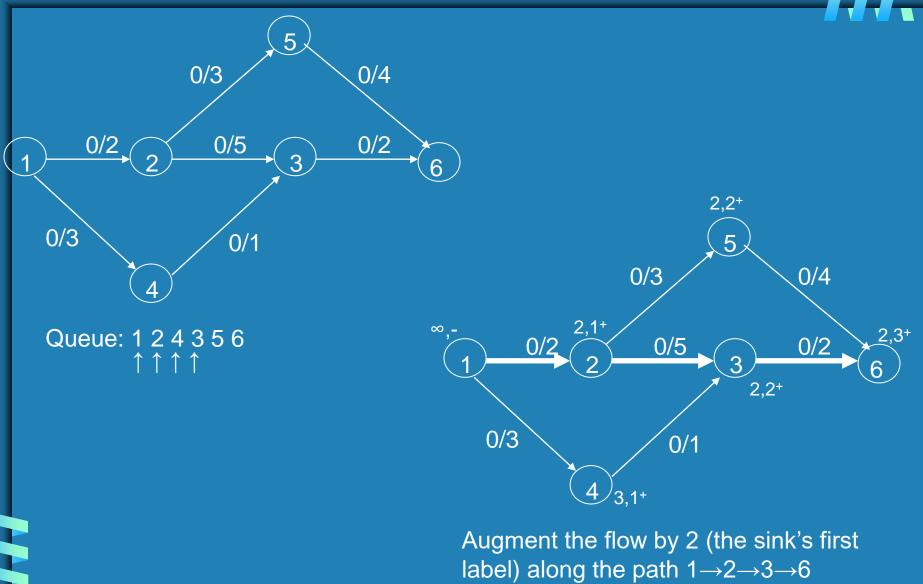
## Vertex labeling (cont.)

If the sink ends up being labeled, the current flow can be augmented by the amount indicated by the sink's first label

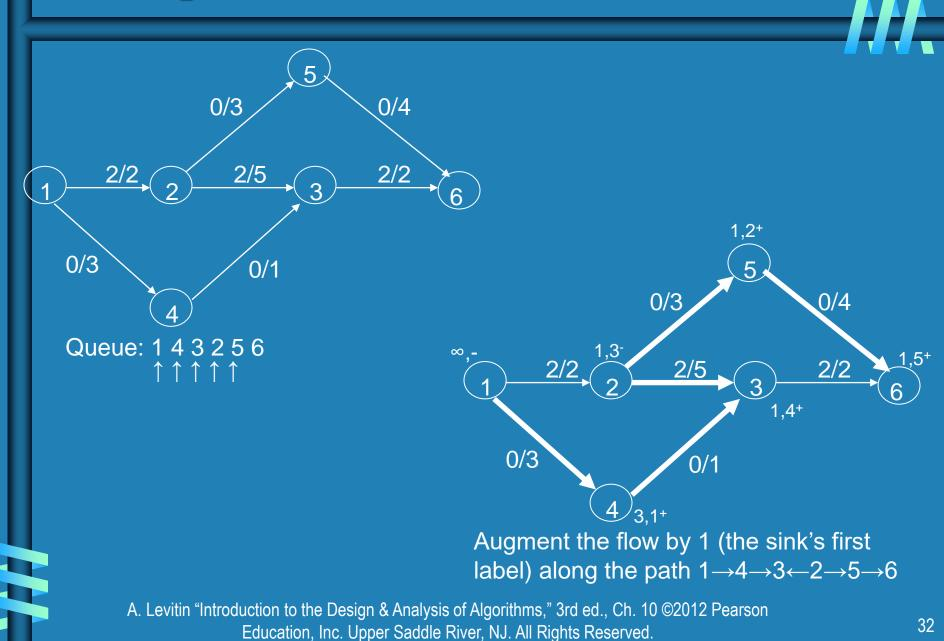
The augmentation of the current flow is performed along the augmenting path traced by following the vertex second labels from sink to source; the current flow quantities are increased on the forward edges and decreased on the backward edges of this path

If the sink remains unlabeled after the traversal queue becomes empty, the algorithm returns the current flow as maximum and stops

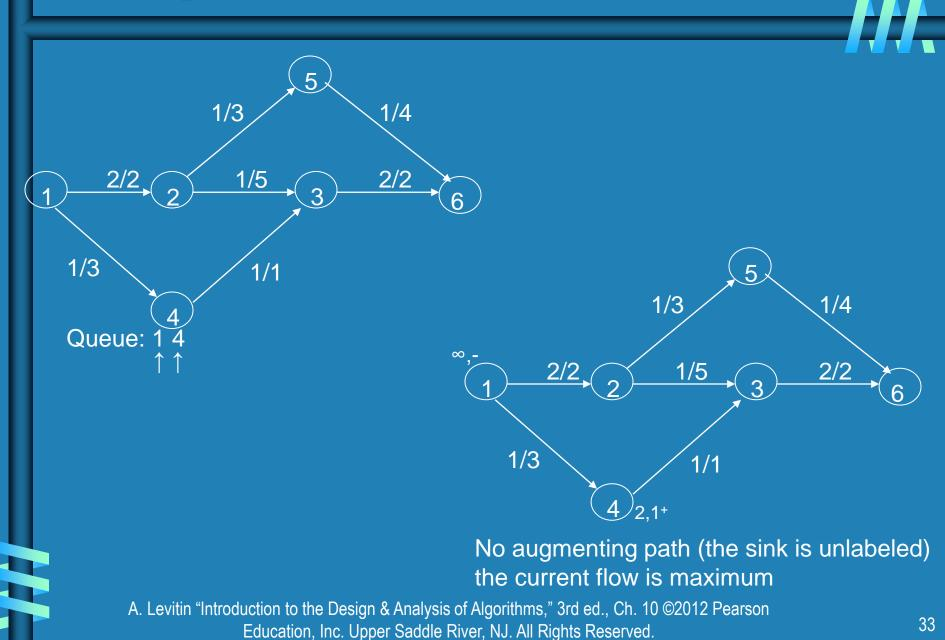
## Example: Shortest-Augmenting-Path Algorithm



## Example (cont.)

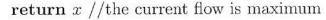


## Example (cont.)



#### Shortest-augmenting-path algorithm

Input: A network with single source 1, single sink n, and positive integer capacities  $u_{ij}$  on its edges (i, j)Output: A maximum flow xassign  $x_{ij} = 0$  to every edge (i, j) in the network label the source with  $\infty$ , – and add the source to the empty queue Qwhile not Empty(Q) do  $i \leftarrow Front(Q); Dequeue(Q)$ for every edge from i to j do //forward edges if j is unlabeled  $r_{ij} \leftarrow u_{ij} - x_{ij}$ **if**  $r_{ii} > 0$  $l_j \leftarrow \min\{l_i, r_{ij}\}; \text{ label } j \text{ with } l_j, i^+$ Enqueue(Q, j)for every edge from j to i do //backward edges if j is unlabeled if  $x_{ii} > 0$  $l_i \leftarrow \min\{l_i, x_{ji}\}; \text{ label } j \text{ with } l_i, i^-$ Engueue(Q, j)if the sink has been labeled //augment along the augmenting path found  $j \leftarrow n$  //start at the sink and move backwards using second labels while  $j \neq 1$  //the source hasn't been reached if the second label of vertex j is  $i^+$  $x_{ij} \leftarrow x_{ij} + l_n$ else //the second label of vertex j is  $i^$  $x_{ii} \leftarrow x_{ii} - l_n$  $j \leftarrow i$ erase all vertex labels except the ones of the source reinitialize Q with the source



## **Time Efficiency**

- The number of augmenting paths needed by the shortestaugmenting-path algorithm never exceeds *nm*/2, where *n* and *m* are the number of vertices and edges, respectively
- Since the time required to find shortest augmenting path by breadth-first search is in O(n+m)=O(m) for networks represented by their adjacency lists, the time efficiency of the shortest-augmenting-path algorithm is in O(nm<sup>2</sup>) for this representation

More efficient algorithms have been found that can run in close to O(nm) time, but these algorithms don't fall into the iterative-improvement paradigm

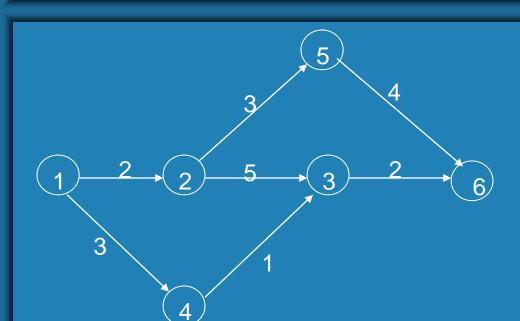
## **Definition of a Cut**

Let X be a set of vertices in a network that includes its source but does not include its sink, and let X, the complement of X, be the rest of the vertices including the sink. The *cut* induced by this partition of th<u>e</u> vertices is the set of all the edges with a tail in X and a head in X.

*Capacity of a cut* is defined as the sum of capacities of the edges that compose the cut.

- **U** We'll denote a cut and its capacity by  $C(X,\overline{X})$  and  $c(X,\overline{X})$
- Note that if all the edges of a cut were deleted from the network, there would be no directed path from source to sink
   *Minimum cut* is a cut of the smallest capacity in a given network

### **Examples of network cuts**



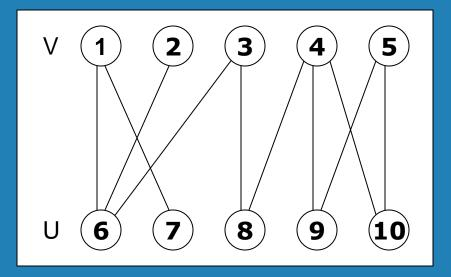
If X = {1} and  $\overline{X}$  = {2,3,4,5,6}, C(X, \overline{X}) = {(1,2), (1,4)}, c = 5 If X ={1,2,3,4,5} and  $\overline{X}$  = {6}, C(X, \overline{X}) = {(3,6), (5,6)}, c = 6 If X = {1,2,4} and  $\overline{X}$  ={3,5,6}, C(X, \overline{X}) = {(2,3), (2,5), (4,3)}, c = 9

### **Max-Flow Min-Cut Theorem**

- The value of maximum flow in a network is equal to the capacity of its minimum cut
- The shortest augmenting path algorithm yields both a maximum flow and a minimum cut:
  - maximum flow is the final flow produced by the algorithm
  - minimum cut is formed by all the edges from the labeled vertices to unlabeled vertices on the last iteration of the algorithm
  - all the edges from the labeled to unlabeled vertices are full, i.e., their flow amounts are equal to the edge capacities, while all the edges from the unlabeled to labeled vertices, if any, have zero flow amounts on them A. Levitin "Introduction to the Design & Analysis of Algorithms," 3rd ed., Ch. 10 ©2012 Pearson Education, Inc. Upper Saddle River, NJ. All Rights Reserved.

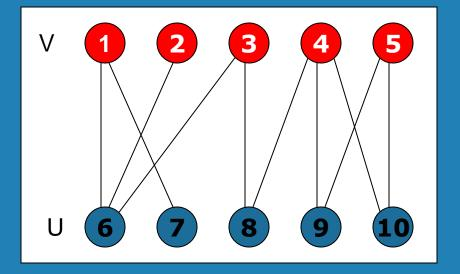
### **10.3 Bipartite Graphs**

Bipartite graph: a graph whose vertices can be partitioned into two disjoint sets V and U, not necessarily of the same size, so that every edge connects a vertex in V to a vertex in UA graph is bipartite if and only if it does not have a cycle of an odd length



### **Bipartite Graphs (cont.)**

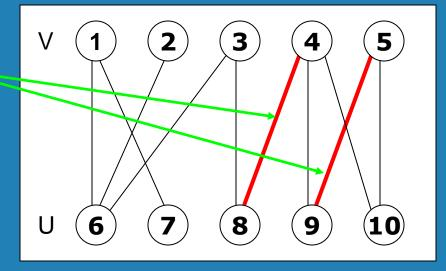
A bipartite graph is *2-colorable*: the vertices can be colored in two colors so that every edge has its vertices colored differently



## Matching in a Graph

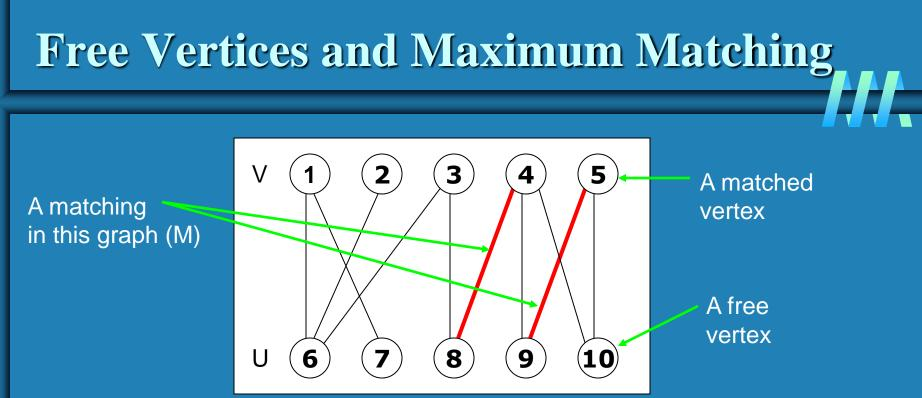
A *matching* in a graph is a subset of its edges with the property that no two edges share a vertex

a matching in this graph  $M = \{(4,8), (5,9)\}$ 



A *maximum* (or *maximum cardinality*) *matching* is a matching with the largest number of edges

- always exists
- not always unique



For a given matching M, a vertex is called *free* (or *unmatched*) if it is not an endpoint of any edge in M; otherwise, a vertex is said to be *matched* 

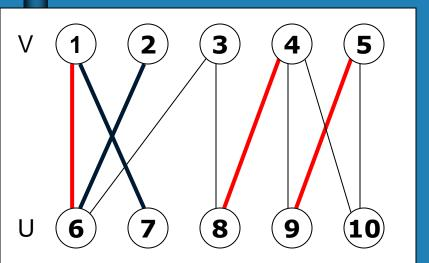
- If every vertex is matched, then M is a maximum matching
- If there are unmatched or free vertices, then M may be able to be improved

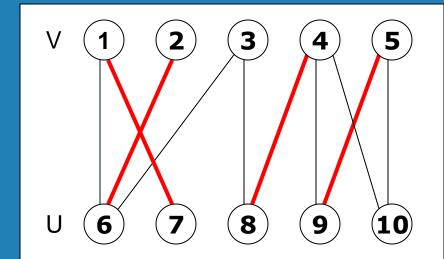
We can immediately increase a matching by adding an edge connecting two
 free vertices (e.g., (1,6) above)
 A. Levitin "Introduction to the Design & Analysis of Algorithms," 3rd ed., Ch. 10 ©2012 Pearson
 Education, Inc. Upper Saddle River, NJ. All Rights Reserved.

## **Augmenting Paths and Augmentation**

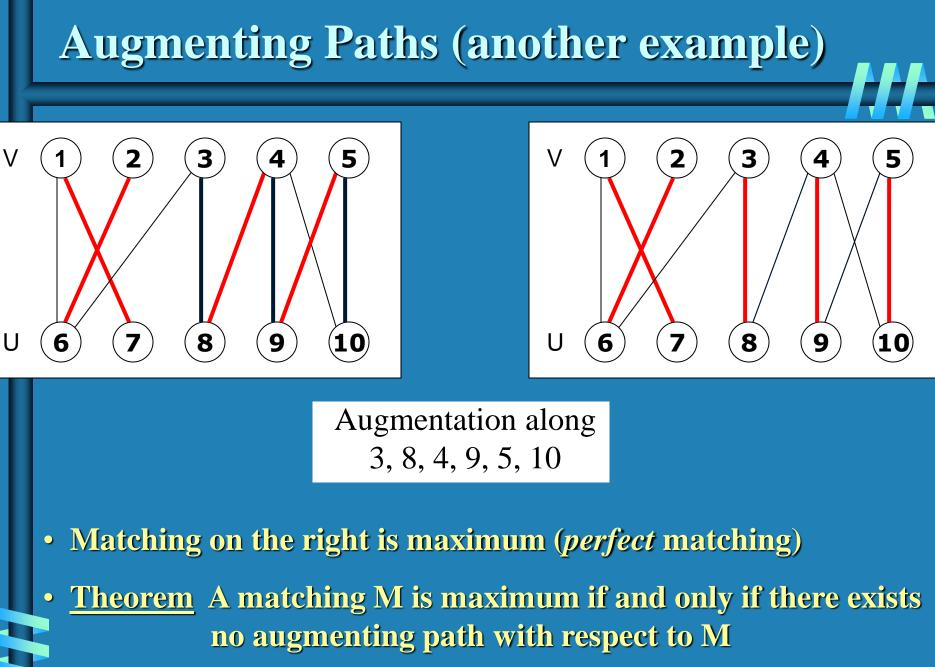
An *augmenting path* for a matching M is a path from a free vertex in V to a free vertex in U whose edges alternate between edges not in M and edges in M

- **•** The length of an augmenting path is always odd
- Adding to M the odd numbered path edges and deleting from it the even numbered path edges increases the matching size by 1 (*augmentation*)
- One-edge path between two free vertices is special case of augmenting path





### Augmentation along path 2,6,1,7



## **Augmenting Path Method (template)**

- Start with some initial matching
  - e.g., the empty set
- Find an augmenting path and augment the current matching along that path
  - e.g., using breadth-first search like method
- When no augmenting path can be found, terminate and return the last matching, which is maximum

## **BFS-based Augmenting Path Algorithm**

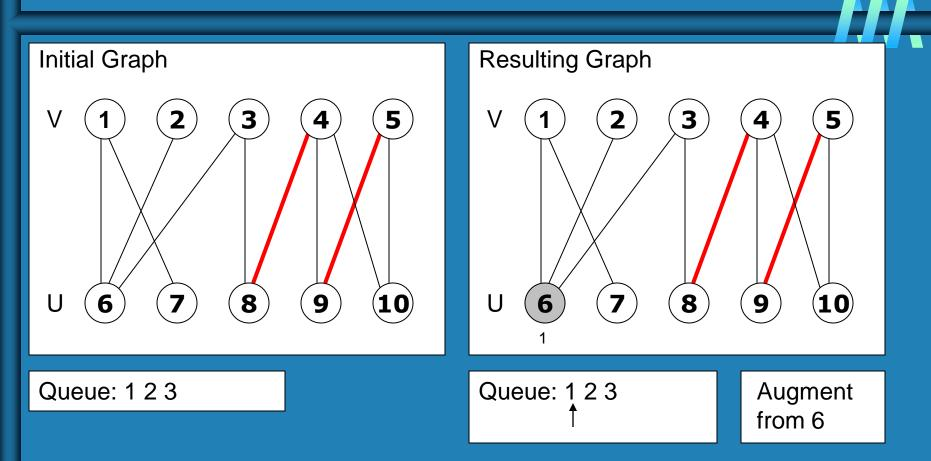
Initialize queue Q with all free vertices in one of the sets (say V)

While Q is not empty, delete front vertex w and label every unlabeled vertex u adjacent to w as follows:

Case 1 (*w* is in V) If *u* is free, augment the matching along the path ending at *u* by moving backwards until a free vertex in V is reached. After that, erase all labels and reinitialize Q with all the vertices in V that are still free If *u* is matched (not with *w*), label *u* with *w* and enqueue *u* Case 2 (*w* is in U) Label its matching mate v with *w* and enqueue *v* 

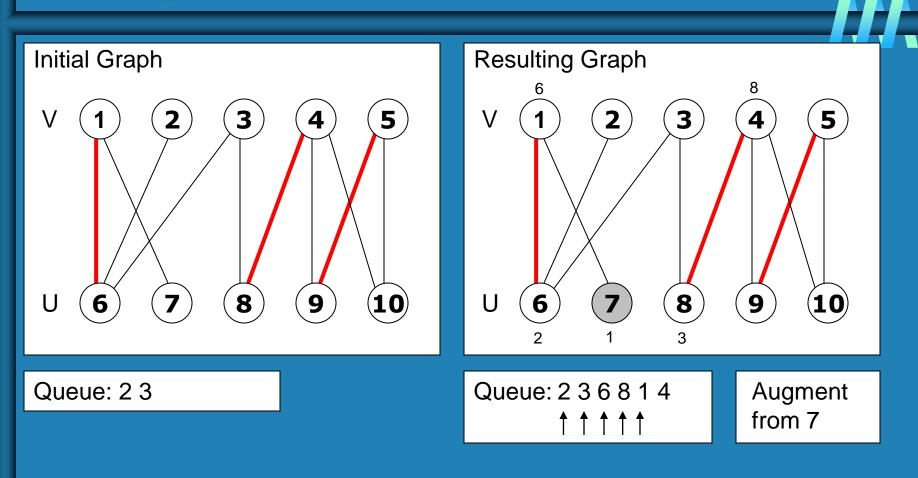
# After Q becomes empty, return the last matching, which is maximum

## **Example (revisited)**

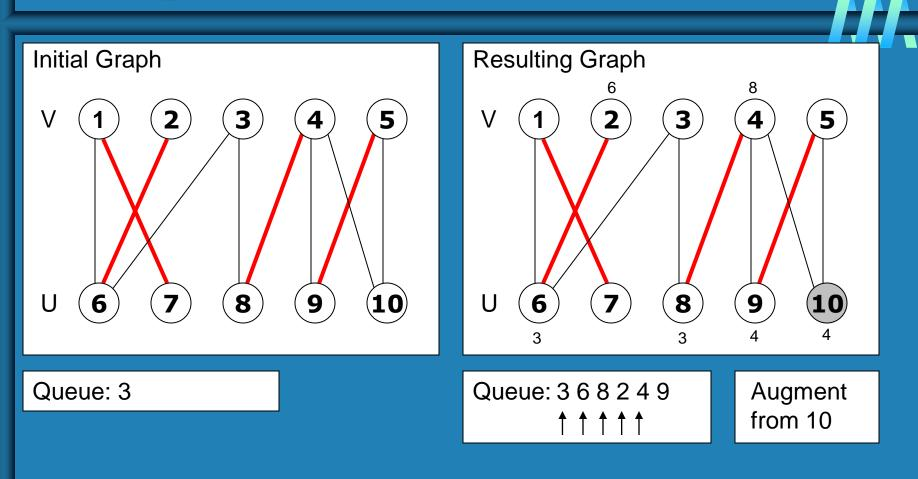


Each vertex is labeled with the vertex it was reached from. Queue deletions are indicated by arrows. The free vertex found in U is shaded and labeled for clarity; the new matching obtained by the augmentation is shown on the next slide.

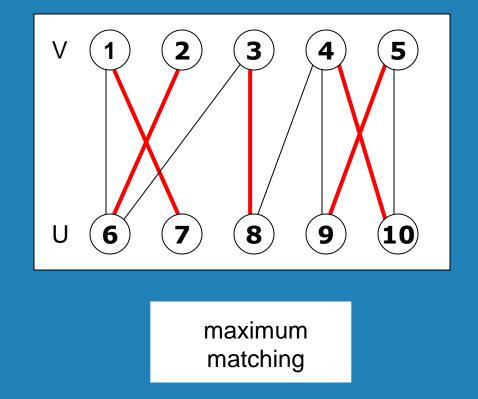
## Example (cont.)



## Example (cont.)



## Example: maximum matching found



This matching is maximum since there are no remaining free vertices in V (the queue is empty)

Note that this matching differs from the maximum matching found earlier

Maximum-matching algorithm for bipartite graphs Input: A bipartite graph  $G = \langle V, U, E \rangle$ Output: A maximum-cardinality matching M in the input graph initialize set M of edges with some valid matching (e.g., the empty set) initialize queue Q with all the free vertices in V (in any order) while not Empty(Q) do  $w \leftarrow Front(Q); Dequeue(Q)$ if  $w \in V$ for every vertex u adjacent to w do if *u* is free //augment  $M \leftarrow M \cup (w, u)$  $v \leftarrow w$ while v is labeled do  $u \leftarrow$  vertex indicated by v's label;  $M \leftarrow M - (v, u)$  $v \leftarrow$  vertex indicated by u's label;  $M \leftarrow M \cup (v, u)$ remove all vertex labels reinitialize Q with all free vertices in Vbreak //exit the for loop else //u is matched if  $(w, u) \notin M$  and u is unlabeled label u with wEnqueue(Q, u)else  $//w \in U$  (and matched) label the mate v of w with " $w_1$ Enqueue(Q, v)**return** M //current matching is maximum

A. Levitin "Introduction to the Design & Analysis of Algorithms," 3rd ed., Ch. 10 ©2012 Pearson Education, Inc. Upper Saddle River, NJ. All Rights Reserved.

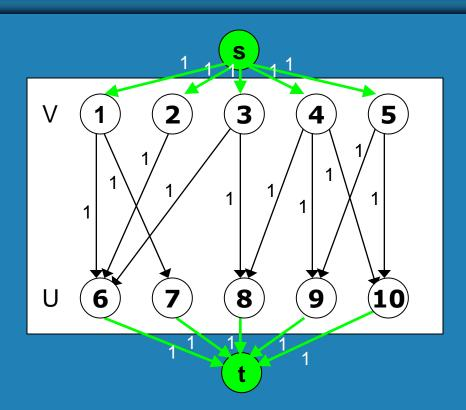
### Notes on Maximum Matching Algorithm

Each iteration (except the last) matches two free vertices (one each from V and U). Therefore, the number of iterations cannot exceed [n/2] + 1, where n is the number of vertices in the graph. The time spent on each iteration is in O(n+m), where m is the number of edges in the graph. Hence, the time efficiency is in O(n(n+m))

This can be improved to O(sqrt(n)(n+m)) by combining multiple iterations to maximize the number of edges added to matching M in each search

Finding a maximum matching in an arbitrary graph is much more difficult, but the problem was solved in 1965 by Jack Edmonds

### **Conversion to Max-Flow Problem**



Add a source and a sink, direct edges (with unit capacity) from the source to the vertices of V and from the vertices of U to the sink
 Direct all edges from V to U with unit capacity

### **10.4 Stable Marriage Problem**

There is a set  $Y = \{m_1, ..., m_n\}$  of *n* men and a set  $X = \{w_1, ..., w_n\}$  of *n* women. Each man has a ranking list of the women, and each woman has a ranking list of the men (with no ties in these lists).

A marriage matching M is a set of n pairs  $(m_{i}, w_{j})$ .

A pair (*m*, *w*) is said to be a *blocking pair* for matching M if man *m* and woman *w* are not matched in M but prefer each other to their mates in M.

A marriage matching M is called *stable* if there is no blocking pair for it; otherwise, it's called *unstable*.

The *stable marriage problem* is to find a stable marriage matching for men's and women's given preferences.

## **Instance of the Stable Marriage Problem**

An instance of the stable marriage problem can be specified either by two sets of preference lists or by a ranking matrix, as in the example below.

men's preferences

1st2nd3rdBob: LeaAnnSueJim: LeaSueAnnTom: SueLeaAnn

### women's preferences

1st2nd3rdAnn: JimTomBobLea:TomBobSue:JimTom

### ranking matrix

AnnLeaSueBob2,31,23,3Jim3,11,32,1Tom3,22,11,2

{(Bob, Ann) (Jim, Lea) (Tom, Sue)} is unstable
{(Bob, Ann) (Jim, Sue) (Tom, Lea)} is stable

### **Stable Marriage Algorithm (Gale-Shapley)**

### **Step 0** Start with all the men and women being free

Step 1 While there are free men, arbitrarily select one of them and do the following: *Proposal* The selected free man *m* proposes to *w*, the next woman on his preference list *Response* If *w* is free, she accepts the proposal to be matched with *m*. If she is not free, she compares *m* with her current mate. If she prefers *m* to him, she accepts *m*'s proposal, making her former mate free; otherwise, she simply rejects *m*'s proposal, leaving *m* free

**Step 2 Return the set of** *n* **matched pairs** 



Free men: Bob, Jim, Tom

	Ann	Lea	Sue
Bob	2,3	1,2	3,3
Jim	3,1	1,3	2,1
Tom	3,2	2,1	1,2

**Bob proposed to Lea** Lea accepted

Free men: Jim, Tom

	Ann	Lea	Sue
Bob	2,3	1,2	3,3
Jim	3,1	<u>1,3</u>	2,1
Tom	3,2	2,1	1,2

Jim proposed to Lea Lea rejected

### Example (cont.)

Free men: Jim, Tom

	Ann	Lea	Sue
Bob	2,3	1,2	3,3
Jim	3,1	1,3	2,1
Tom	3,2	2,1	1,2

### Jim proposed to Sue Sue accepted

Free men: Tom

	Ann	Lea	Sue
Bob	2,3	1,2	3,3
Jim	3,1	1,3	2,1
Tom	3,2	2,1	<u>1,2</u>

Tom proposed to Sue Sue rejected

### Example (cont.)

Free men: Tom

	Ann	Lea	Sue
Bob	2,3	1,2	3,3
Jim	3,1	1,3	2,1
Tom	3,2	2,1	1,2

Tom proposed to Lea Lea replaced Bob with Tom

Free men: Bob

	Ann	Lea	Sue
Bob	2,3	1,2	3,3
Jim	3,1	1,3	2,1
Tom	3,2	2,1	1,2

Bob proposed to Ann Ann accepted

### Analysis of the Gale-Shapley Algorithm

The algorithm terminates after no more than n<sup>2</sup> iterations with a stable marriage output

The stable matching produced by the algorithm is always man-optimal: each man gets the highest rank woman on his list under any stable marriage. One can obtain the womanoptimal matching by making women propose to men

A man (woman) optimal matching is unique for a given set of participant preferences

 The stable marriage problem has practical applications such as matching medical-school graduates with hospitals for residency training