
## **Chapter 8: Main Memory**



**Operating System Concepts – 8th Edition,** 

# Chapter 8: Memory Management

- Background
- Swapping
- Contiguous Memory Allocation
- Paging
- Structure of the Page Table
- Segmentation
- Example: The Intel Pentium





- To provide a detailed description of various ways of organizing memory hardware
- To discuss various memory-management techniques, including paging and segmentation
- To provide a detailed description of the Intel Pentium, which supports both pure segmentation and segmentation with paging

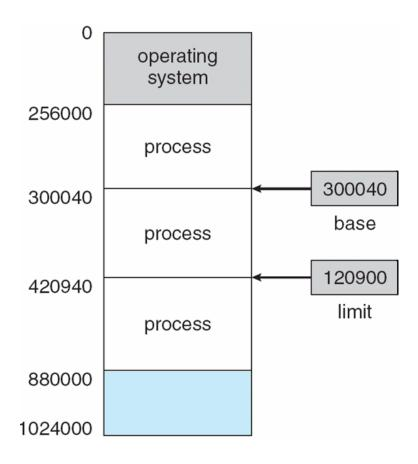




- Program must be brought (from disk) into memory and placed within a process for it to be run
- Main memory and registers are only storage CPU can access directly
- Register access in one CPU clock (or less)
- Main memory can take many cycles
- Cache sits between main memory and CPU registers
- Protection of memory required to ensure correct operation



• A pair of **base** and **limit** registers define the logical address space

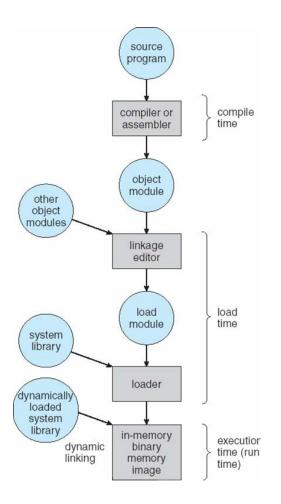


# Binding of Instructions and Data to Memory

- Address binding of instructions and data to memory addresses can happen at three different stages
  - **Compile time**: If memory location known a priori, **absolute code** can be generated; must recompile code if starting location changes
  - Load time: Must generate relocatable code if memory location is not known at compile time
  - **Execution time**: Binding delayed until run time if the process can be moved during its execution from one memory segment to another. Need hardware support for address maps (e.g., base and limit registers)









**Operating System Concepts – 8th Edition** 

## Logical vs. Physical Address Space

- The concept of a logical address space that is bound to a separate physical address space is central to proper memory management
  - Logical address generated by the CPU; also referred to as virtual address
  - Physical address address seen by the memory unit
- Logical and physical addresses are the same in compile-time and load-time address-binding schemes; logical (virtual) and physical addresses differ in execution-time address-binding scheme

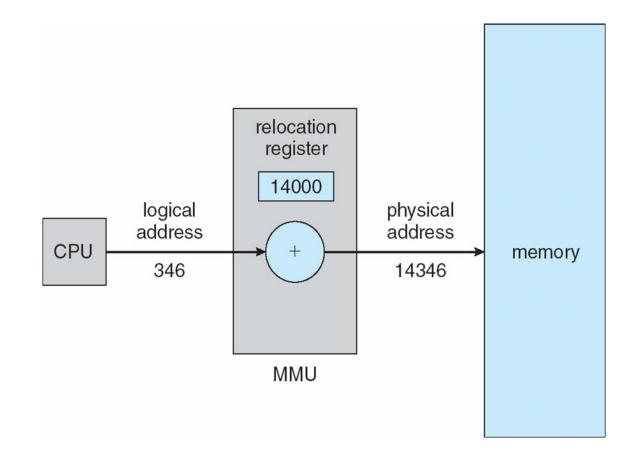


# Memory-Management Unit (мми)

- Hardware device that maps virtual to physical address
- In MMU scheme, the value in the relocation register is added to every address generated by a user process at the time it is sent to memory
- The user program deals with *logical* addresses; it never sees the real physical addresses









**Operating System Concepts – 8th Edition** 



- Routine is not loaded until it is called
- Better memory-space utilization; unused routine is never loaded
- Useful when large amounts of code are needed to handle infrequently occurring cases
- No special support from the operating system is required implemented through program design





### **Dynamic Linking**

- Linking postponed until execution time
- Small piece of code, stub, used to locate the appropriate memory-resident library routine
- Stub replaces itself with the address of the routine, and executes the routine
- Operating system needed to check if routine is in processes' memory address
- Dynamic linking is particularly useful for libraries
- System also known as shared libraries

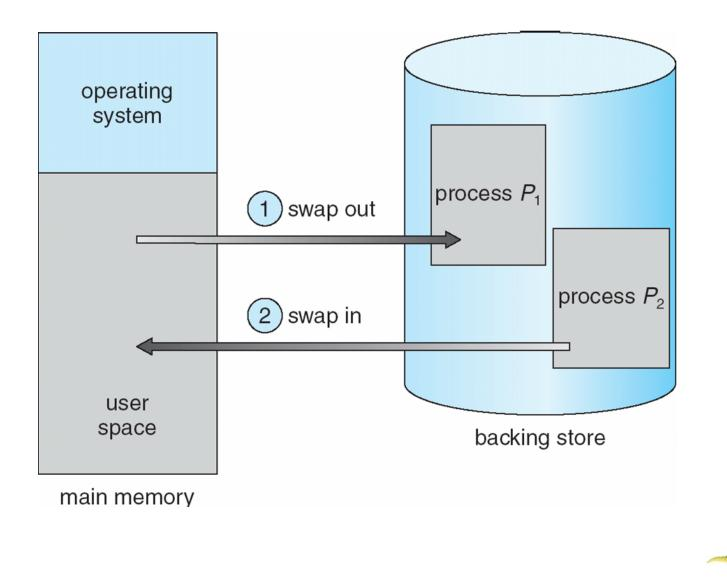




- A process can be swapped temporarily out of memory to a backing store, and then brought back into memory for continued execution
- Backing store fast disk large enough to accommodate copies of all memory images for all users; must provide direct access to these memory images
- Roll out, roll in swapping variant used for priority-based scheduling algorithms; lower-priority process is swapped out so higher-priority process can be loaded and executed
- Major part of swap time is transfer time; total transfer time is directly proportional to the amount of memory swapped
- Modified versions of swapping are found on many systems (i.e., UNIX, Linux, and Windows)
- System maintains a ready queue of ready-to-run processes which have memory images on disk



## **Schematic View of Swapping**

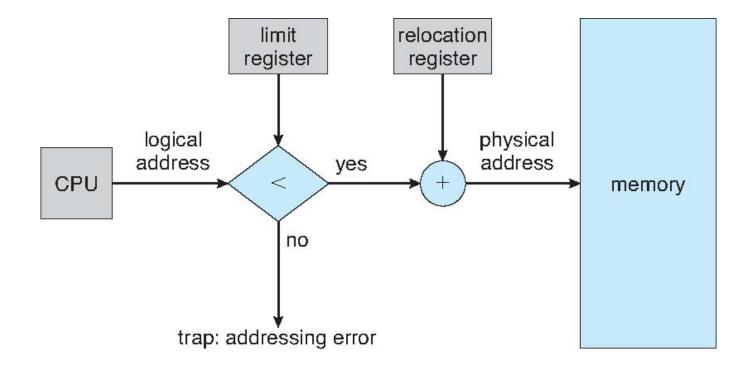




- Main memory usually into two partitions:
  - Resident operating system, usually held in low memory with interrupt vector
  - User processes then held in high memory
- Relocation registers used to protect user processes from each other, and from changing operating-system code and data
  - Base register contains value of smallest physical address
  - Limit register contains range of logical addresses each logical address must be less than the limit register
  - MMU maps logical address dynamically







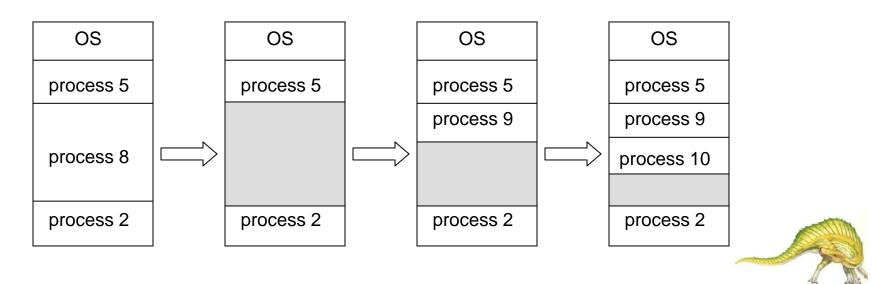


**Operating System Concepts – 8th Edition** 



## **Contiguous Allocation (Cont)**

- Multiple-partition allocation
  - Hole block of available memory; holes of various size are scattered throughout memory
  - When a process arrives, it is allocated memory from a hole large enough to accommodate it
  - Operating system maintains information about:
     a) allocated partitions
     b) free partitions (hole)



#### **Operating System Concepts – 8th Edition**



How to satisfy a request of size *n* from a list of free holes

- First-fit: Allocate the *first* hole that is big enough
- Best-fit: Allocate the smallest hole that is big enough; must search entire list, unless ordered by size
  - Produces the smallest leftover hole
- Worst-fit: Allocate the *largest* hole; must also search entire list
  - Produces the largest leftover hole

First-fit and best-fit better than worst-fit in terms of speed and storage utilization





- External Fragmentation total memory space exists to satisfy a request, but it is not contiguous
- Internal Fragmentation allocated memory may be slightly larger than requested memory; this size difference is memory internal to a partition, but not being used
- Reduce external fragmentation by compaction
  - Shuffle memory contents to place all free memory together in one large block
  - Compaction is possible *only* if relocation is dynamic, and is done at execution time
  - I/O problem
    - Latch job in memory while it is involved in I/O
    - Do I/O only into OS buffers





- Logical address space of a process can be noncontiguous; process is allocated physical memory whenever the latter is available
- Divide physical memory into fixed-sized blocks called frames (size is power of 2, between 512 bytes and 8,192 bytes)
- Divide logical memory into blocks of same size called pages
- Keep track of all free frames
- To run a program of size *n* pages, need to find *n* free frames and load program
- Set up a page table to translate logical to physical addresses
- Internal fragmentation





### **Address Translation Scheme**

- Address generated by CPU is divided into:
  - Page number (*p*) used as an index into a *page table* which contains base address of each page in physical memory
  - Page offset (d) combined with base address to define the physical memory address that is sent to the memory unit

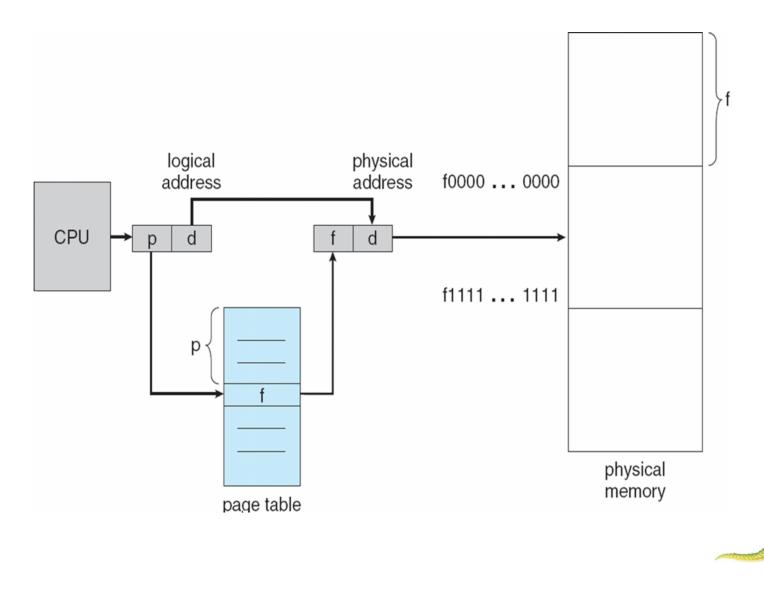
page number	page offset
p	d
<i>m - n</i>	n

• For given logical address space 2<sup>m</sup> and page size 2<sup>n</sup>

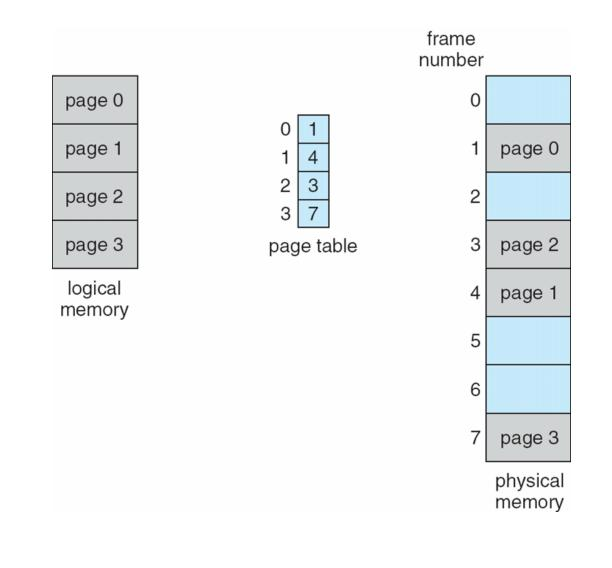




### **Paging Hardware**



Paging Model of Logical and Physical Memory



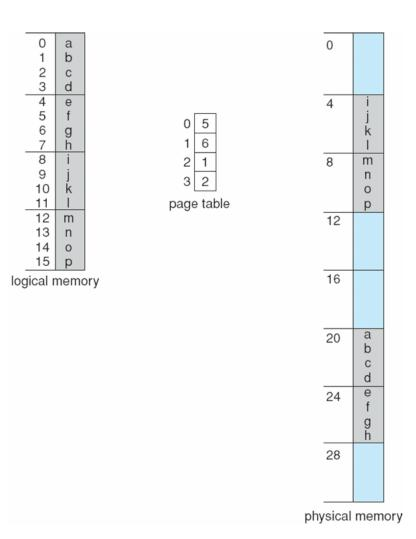


Silberschatz, Galvin and Gagne ©2009

**Operating System Concepts – 8th Edition** 



### **Paging Example**

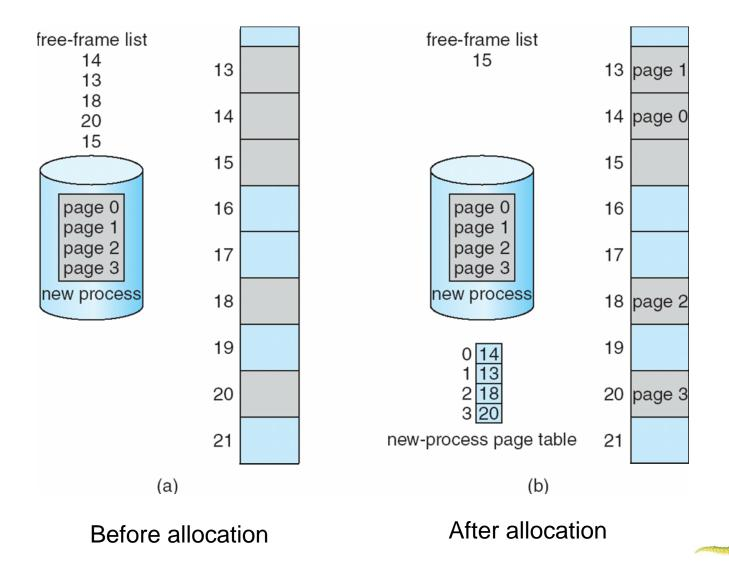




### 32-byte memory and 4-byte pages







**Operating System Concepts – 8th Edition** 



### **Implementation of Page Table**

- Page table is kept in main memory
- Page-table base register (PTBR) points to the page table
- Page-table length register (PRLR) indicates size of the page table
- In this scheme every data/instruction access requires two memory accesses. One for the page table and one for the data/instruction.
- The two memory access problem can be solved by the use of a special fast-lookup hardware cache called associative memory or translation look-aside buffers (TLBs)
- Some TLBs store address-space identifiers (ASIDs) in each TLB entry – uniquely identifies each process to provide address-space protection for that process





Associative memory – parallel search

Page #	Frame #

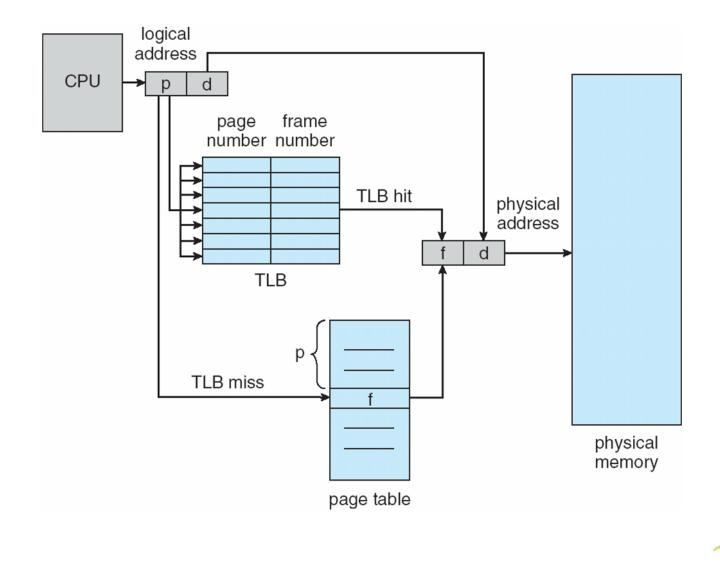
Address translation (p, d)

- If p is in associative register, get frame # out
- Otherwise get frame # from page table in memory





### **Paging Hardware With TLB**



**Operating System Concepts – 8th Edition** 



- Associative Lookup =  $\varepsilon$  time unit
- Assume memory cycle time is 1 microsecond
- Hit ratio percentage of times that a page number is found in the associative registers; ratio related to number of associative registers
- Hit ratio =  $\alpha$
- Effective Access Time (EAT)

$$\begin{aligned} \mathsf{EAT} &= (1 + \varepsilon) \, \alpha + (2 + \varepsilon)(1 - \alpha) \\ &= 2 + \varepsilon - \alpha \end{aligned}$$

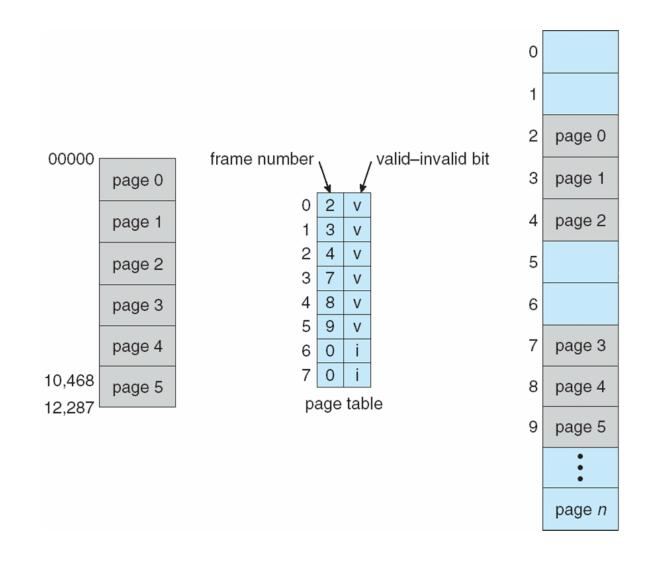




- Memory protection implemented by associating protection bit with each frame
- Valid-invalid bit attached to each entry in the page table:
  - "valid" indicates that the associated page is in the process' logical address space, and is thus a legal page
  - "invalid" indicates that the page is not in the process' logical address space



# Valid (v) or Invalid (i) Bit In A Page Table







### Shared code

- One copy of read-only (reentrant) code shared among processes (i.e., text editors, compilers, window systems).
- Shared code must appear in same location in the logical address space of all processes

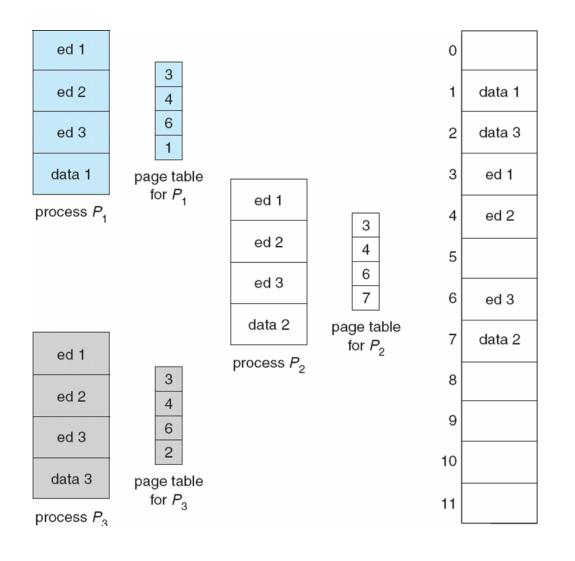
### Private code and data

- Each process keeps a separate copy of the code and data
- The pages for the private code and data can appear anywhere in the logical address space





### **Shared Pages Example**



Silberschatz, Galvin and Gagne ©2009

#### **Operating System Concepts – 8th Edition**



### **Structure of the Page Table**

- Hierarchical Paging
- Hashed Page Tables
- Inverted Page Tables



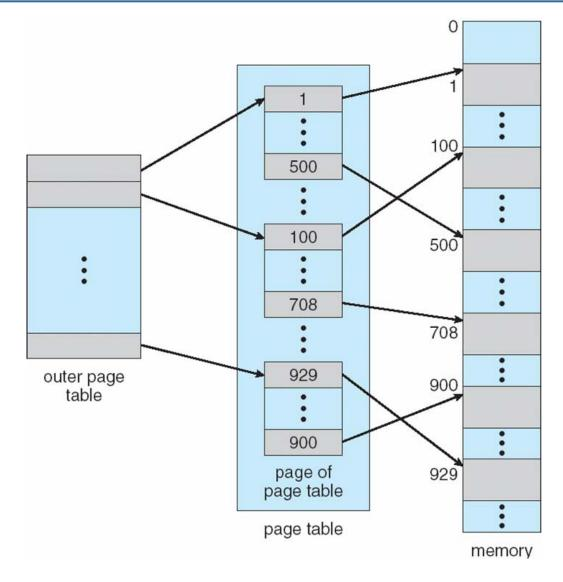


### **Hierarchical Page Tables**

- Break up the logical address space into multiple page tables
- A simple technique is a two-level page table



# Two-Level Page-Table Scheme





#### **Operating System Concepts – 8th Edition**



# **Two-Level Paging Example**

- A logical address (on 32-bit machine with 1K page size) is divided into:
  - a page number consisting of 22 bits
  - a page offset consisting of 10 bits
- Since the page table is paged, the page number is further divided into:
  - a 12-bit page number
  - a 10-bit page offset
  - Thus, a logical address is as follows:

p	page number		page offset
	$p_{i}$	$p_2$	d

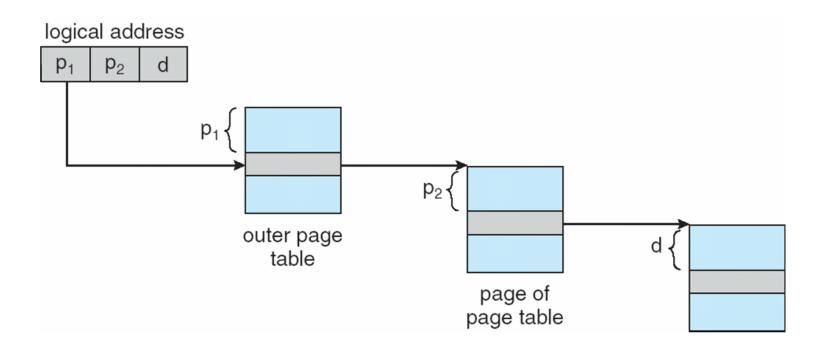
12 10 10

where  $p_i$  is an index into the outer page table, and  $p_2$  is the displacement within the page of the outer page table





#### **Address-Translation Scheme**







outer page	inner page	offset
$p_1$	$p_2$	d
42	10	12

2nd outer page	outer page	inner page	offset
$p_1$	$p_2$	$p_3$	d
32	10	10	12





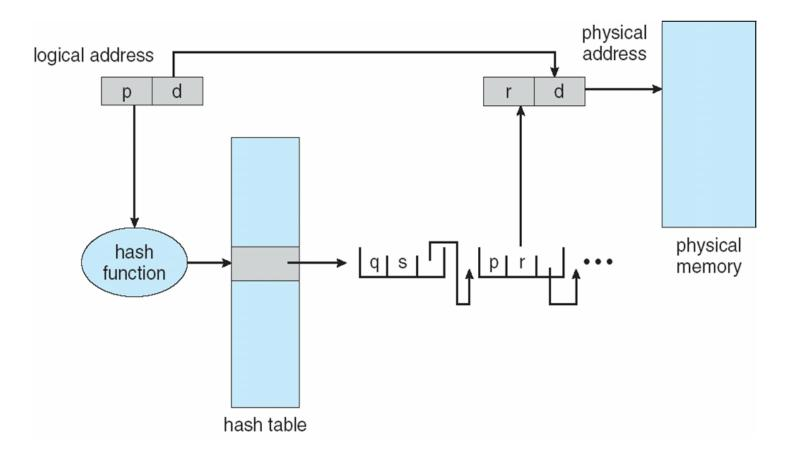
### **Hashed Page Tables**

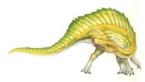
- Common in address spaces > 32 bits
- The virtual page number is hashed into a page table
  - This page table contains a chain of elements hashing to the same location
- Virtual page numbers are compared in this chain searching for a match
  - If a match is found, the corresponding physical frame is extracted





#### **Hashed Page Table**





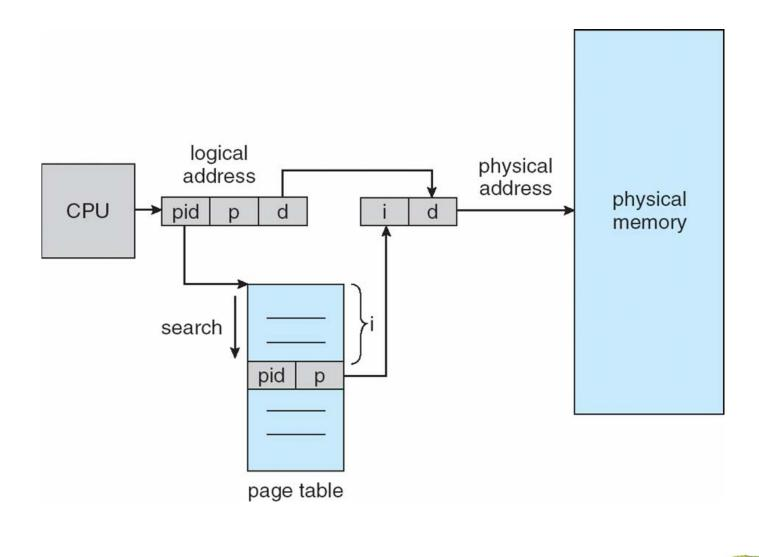
**Operating System Concepts – 8th Edition** 



- One entry for each real page of memory
- Entry consists of the virtual address of the page stored in that real memory location, with information about the process that owns that page
- Decreases memory needed to store each page table, but increases time needed to search the table when a page reference occurs
- Use hash table to limit the search to one or at most a few — page-table entries









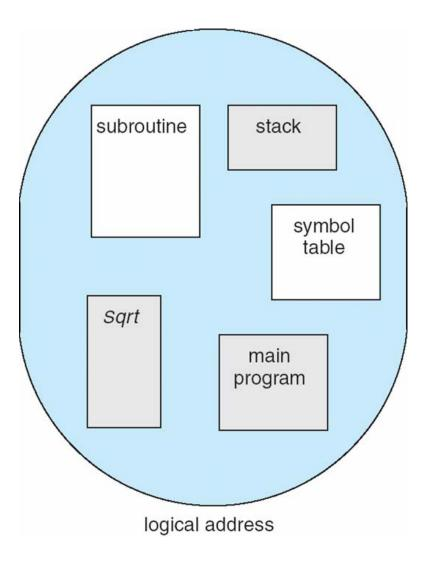
- Memory-management scheme that supports user view of memory
- A program is a collection of segments
  - A segment is a logical unit such as:

main program
procedure
function
method
object
local variables, global variables
common block
stack
symbol table
arrays





#### **User's View of a Program**

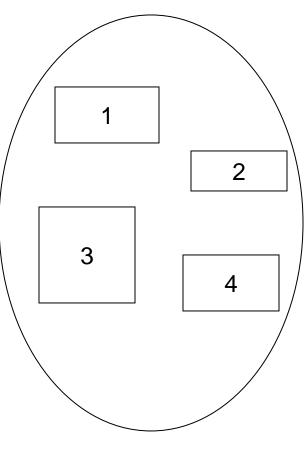




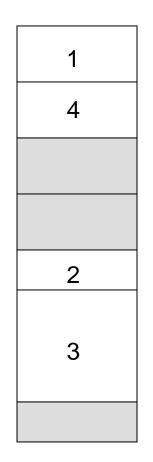
#### **Operating System Concepts – 8th Edition**



### **Logical View of Segmentation**



user space



physical memory space





### **Segmentation Architecture**

Logical address consists of a two tuple:

<segment-number, offset>,

- Segment table maps two-dimensional physical addresses; each table entry has:
  - base contains the starting physical address where the segments reside in memory
  - limit specifies the length of the segment
- Segment-table base register (STBR) points to the segment table's location in memory
- Segment-table length register (STLR) indicates number of segments used by a program;

segment number s is legal if s < STLR



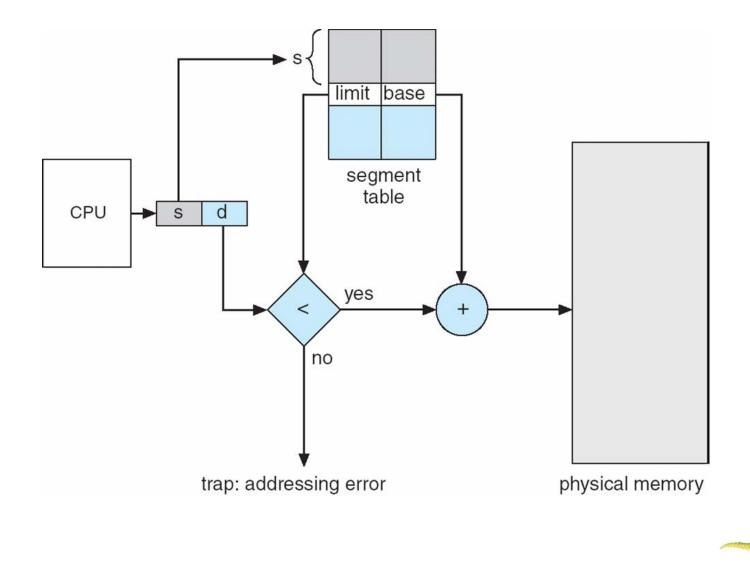
# Segmentation Architecture (Cont.)

- Protection
  - With each entry in segment table associate:
    - validation bit =  $0 \Rightarrow$  illegal segment
    - read/write/execute privileges
- Protection bits associated with segments; code sharing occurs at segment level
- Since segments vary in length, memory allocation is a dynamic storage-allocation problem
- A segmentation example is shown in the following diagram





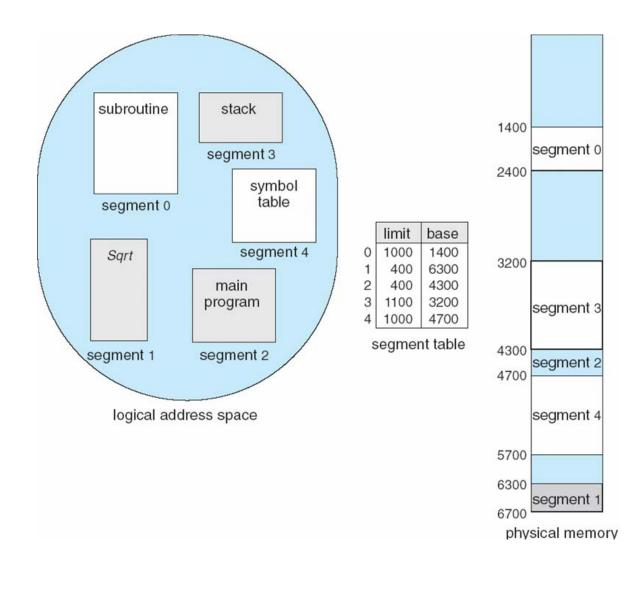
#### **Segmentation Hardware**



**Operating System Concepts – 8th Edition** 



#### **Example of Segmentation**



**Operating System Concepts – 8th Edition** 

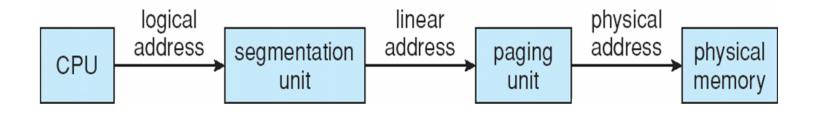


## **Example: The Intel Pentium**

- Supports both segmentation and segmentation with paging
- CPU generates logical address
  - Given to segmentation unit
    - Which produces linear addresses
  - Linear address given to paging unit
    - Which generates physical address in main memory
    - Paging units form equivalent of MMU







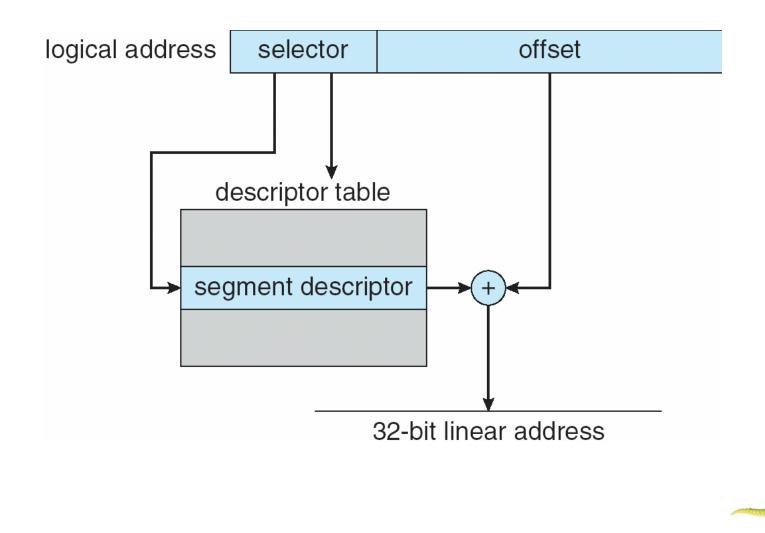
page number		page offset
$p_1$	$p_2$	d
10	10	12



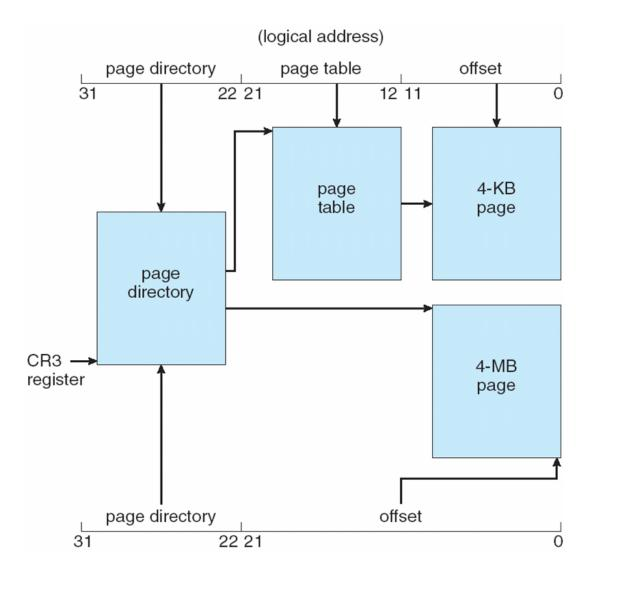
**Operating System Concepts – 8th Edition** 



### **Intel Pentium Segmentation**



# **Pentium Paging Architecture**





#### **Operating System Concepts – 8th Edition**



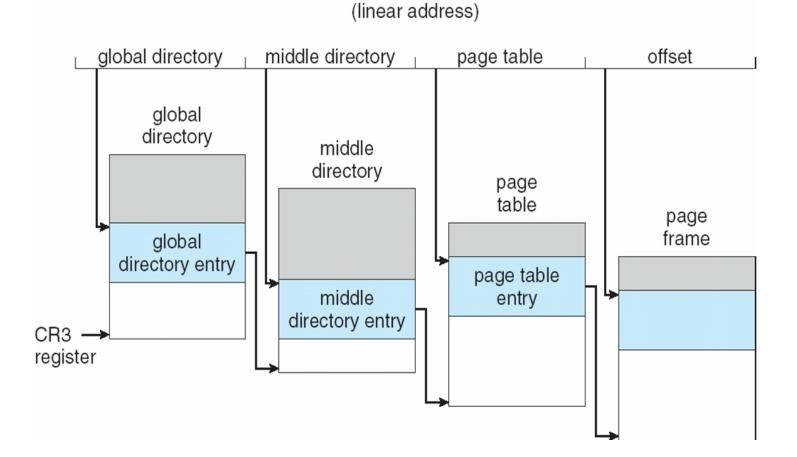
Broken into four parts:

global	middle	page	offset
directory	directory	table	






### **Three-level Paging in Linux**



# **End of Chapter 8**



**Operating System Concepts – 8th Edition,**